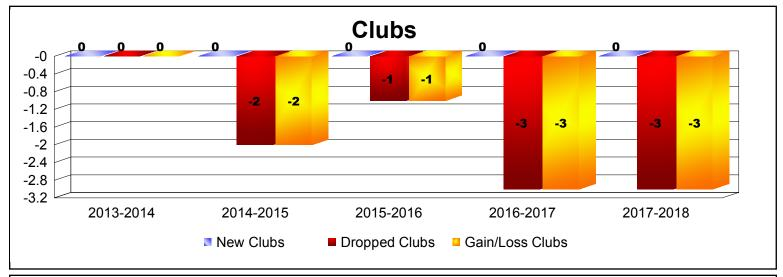
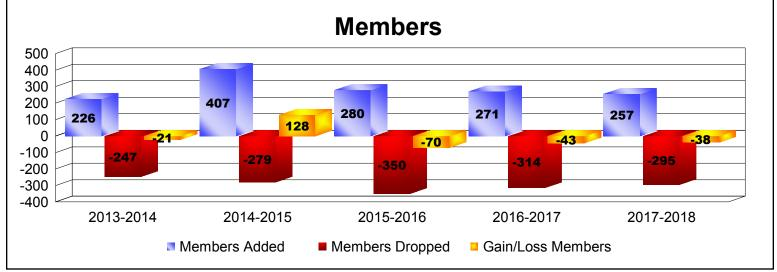
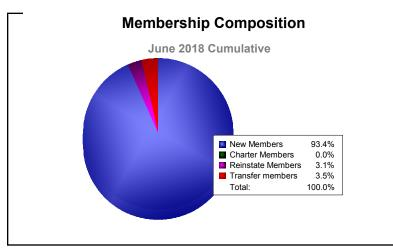
District 337 D

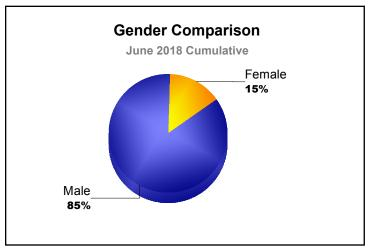
As of June 2018 Cumulative

Year	New Clubs	Dropped Clubs	Gain/ Loss Clubs	New Members	Charter Members	Reinstate Members	Transfer Members	Total Member Added	Total Members Dropped	Gain/ Loss Members
2013-2014	0	0	0	213	8	2	3	226	-247	-21
2014-2015	0	-2	-2	401	0	2	4	407	-279	128
2015-2016	0	-1	-1	273	0	4	3	280	-350	-70
2016-2017	0	-3	-3	244	0	4	23	271	-314	-43
2017-2018	0	-3	-3	240	0	8	9	257	-295	-38
Average	0	-2	-2	274	2	4	8	288	-297	-9









MBR0065 Page 1 of 1 8/27/2018 9:23:51AM